ZOOM MEETINGS INSTRUCTIONS FOR SMARTPHONE

STEP 1

The story connect With Your Coworkers

Go to your app store and search for "Zoom"

Cancel

Zoom

Cancel

Zoom

Cancel

Zoom

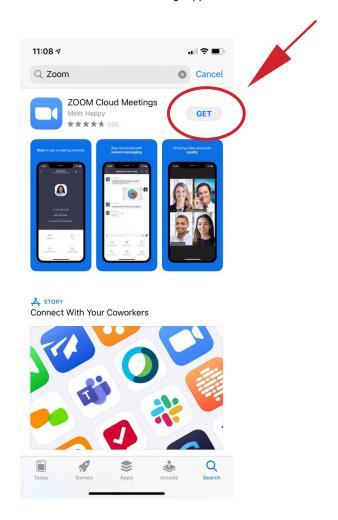
Cancel

A story

Connect With Your Coworkers

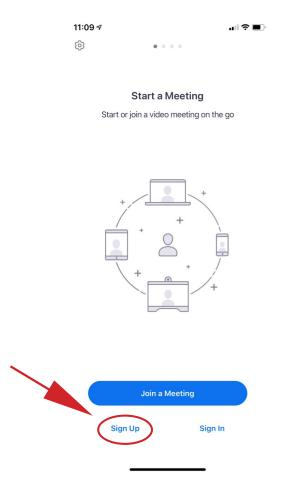
STEP 2

Download the ZOOM Cloud Meetings app



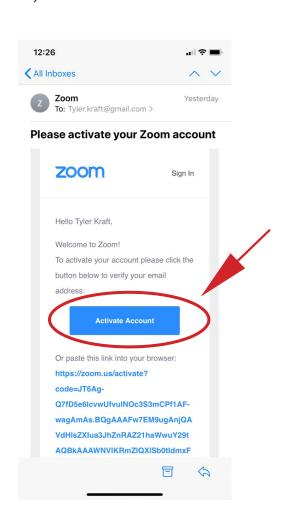
STEP 3

Click on "Sign Up"



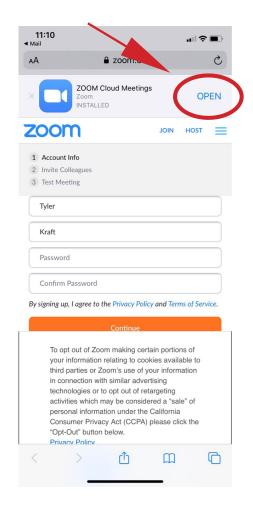
STEP 4

Check your email for a confirmation email and click on "Activate Account"

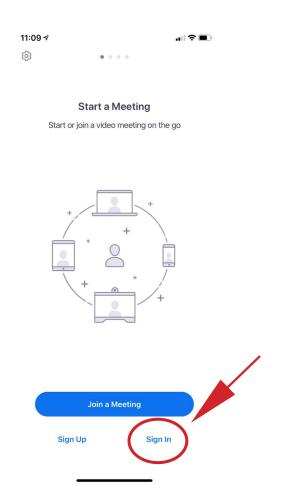


STEP 5

Register with your name and password, then open the app

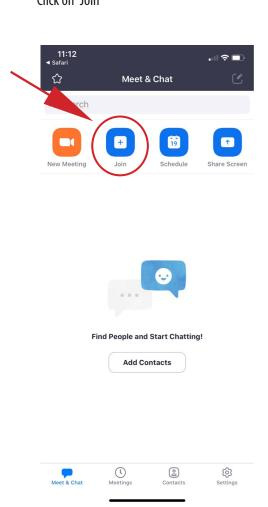


Click on "Sign In" and enter the information you just registed with



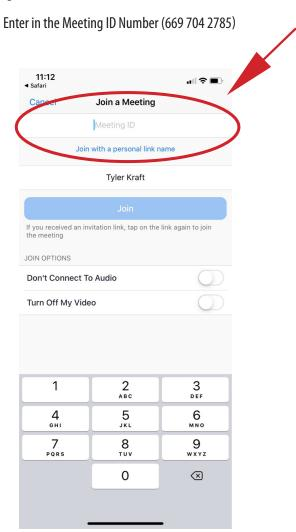
STEP 7

Click on "Join"



STEP 8

STEP 6



INFORMATION